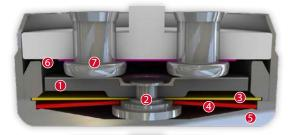



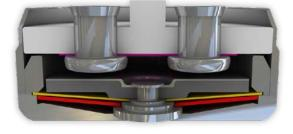
DATASHEET Thermal Protector SR6

Type series R6









Construction and function

Switchgear consisting of a mobile and circumferential contact bridge (1), a contact bearing pin (2), a spring snap-in disc (3) and a bimetallic disc (4) which is riveted into one another, undetachable and fixed in a positive lock and self-aligning between a non-conductive floor of a housing (5) and an insulating ceramic bearing (6) with two integrated stationary contacts (7) as electrodes. At the same time, the switchgear is supported by the spring snap-in disc (3) with the contact bridge (1) acting as a transfer element for electric current which is held between a supporting collar and a circumferential ring. As such, the bimetallic disc (4) underlying it, that is also stuck out from the contact bearing pin (2), can continuously work (exposed) by mechanical loads without the contact pressure defined by the spring snap-in disc (3) diminishing. As soon as the bimetallic disc (4) reaches its rated switching temperature, it effectively springs against the throw force of the spring snap-in disc (3) into its inverted position. The contacts (7) are abruptly opened. The resistance ceramic (6) switched in parallel now sustains the operating voltage and deploys a defined electrical heating output on the switchgear regardless of the ambient temperature and permanently sustains it above its springback temperature so that the switchgear cannot reset back. The contacts remain open. The Thermal protectors can only cool down again and switch to the original closed state when the external operating voltage is no longer applied and/or disconnection from the mains.



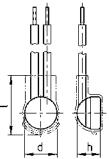
Features:

Quick response sensitivity	featured by the brass housing and small protector mass
Excellent long term performance	due to fine silver contacts. Reproducible switching temperature values due to tempered, electrically and mechanically unstressed bimetal disc. Minimal contact burn
Instantaneous switching	with always constant contact pressure up to the nominal switching point, resulting in low contact stress
Very short bounce times	< 1 ms
Temperature resistance	by use of high temperature resistant materials and components

SR6







-	
	h_

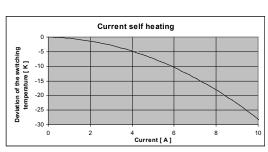
Installation height h	from 7,0 mm
Diameter d	10,7 mm
Length of the insulation cap l	17,5 mm

Type: Normally closed; does not reset automatically; voltage applied; with connector cables; with epoxy; insulation: Mylar®-Nomex®

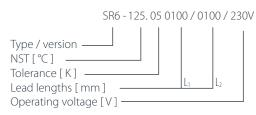
Nominal switching temperature (NST) in 5 °C increments	70 °C - 180 °C	
Tolerance NST ≤ 140 °C		±5 K
Tolerance NST > 140 °C		±10 K
Reverse switch temperature (RST) below NST (defined RST is possible at the customer's request)	UL VDE	≥ 35 °C ≥ 35 °C
Installation height		from 7,0 mm
Diameter		10,7 mm
Length of the insulation cap		17,5 mm
Resistance to impregnation *		suitable
Suitable for installation in protection class		+
Pressure resistance to the switch housing *		600 N
Standard connection	Lead wire	0,75 mm ² / AWG18
Available approvals (please state)	IEC; ENEC	; VDE; UL; CSA; CQC
Operational voltage range AC/DC		up until 250 V AC
Rated voltage AC	120 V / 230	0 V (VDE) 250 V (UL)
Rated current AC cos φ = 1.0/cycles		10,0 A / 1.000
Rated current AC cos φ = 0.6/cycles		6,3 A / 1.000
Max. switching current AC $\cos \varphi = 1.0$ /cycles		25,0 A / 1.000
High voltage resistance		2,0 kV
Total bounce time		< 1 ms
Contact resistance (according to MIL-STD. R5757)		≤ 50 mΩ
Vibration resistance at 10 60 Hz		100 m/s ²

Current sensitivity characteristic at $I_{\rm r}$	nom:
1	

- dependent of... ■ Thermal coupling
- Application area
- Built-in conditions
- Outer influences
- Wiring length / wiring diameter



Ordering example:



More varieties of the type series R6:

• CR6 – voltage applied; with connector cables; with epoxy; without insulation

Marking example:

Trade mark — - thermik Type / version — NST [°C] . Tolerance [K] — **125.05** Operation Voltage [V] — 230~

www.thermik.de/en/data/CR6

*In accordance with the Thermik test - Specifications relating to part applications (on the part of the buyer) which deviate from our standards are not checked for their captorial to application and or conformity with standards. The exponsibility of the standards of the standards are possible in terms of dimensional conformations. The exposition is the product view resorve the right to make technical changes in the course of further development. Details concerning certain data, measurement methods, applications, appropriate certain data, measurement methods.